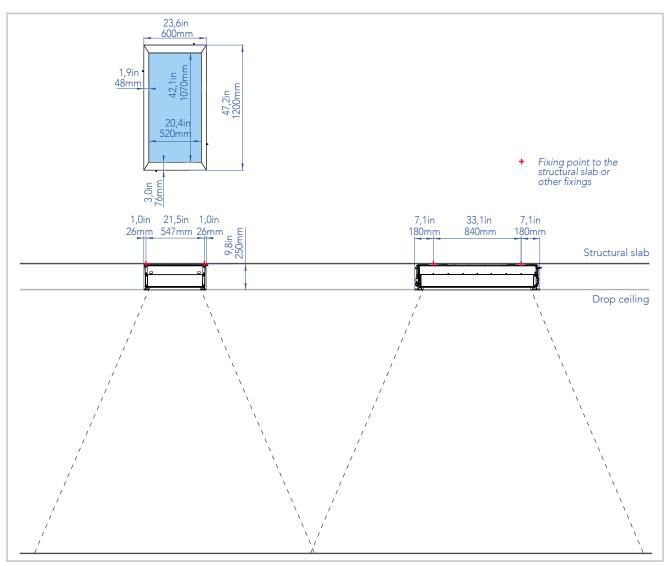


Order Code DALI Version: HT25-3L-DAL-01 0-10V Version: HT25-3L-010-01



MECHANICAL FEATURES			
Device dimensions:	1200 x 600 x h250 mm 47.2 x 23.6 x h9.8 in	Sky-light size:	520 x 1070 mm 22.4 x 42.1 in
Necessary space for installation (largest volume including device, assembled frame, fixing kit):	1200 x 600 x h250 mm 47.2 x 23.6 x h9.8 in	Weight:	50 kg 110 lb
Fixing kit:	The fixing kit is included without threaded rods. Ceiling fasteners are not supplied.		
FRAME			
Material and Visible dimensions:	Recessed trim, Powder-coated steel sheet 1200 x 600 x h25 mm 47.2 x 23.6 x h1 in	Weight:	3.8 kg 8.4 lb
		Finishing:	White Matte, RAL 9010
ELECTRICAL FEATURES			
Type of source:	LED		
Light output control:	Dimmable by DALI or 0-10V		
Light output range:	0.4-100%		
Power input:	2 channels at 24 V DC		
Max power consumption:	170W		
Typical power consumption:	170W		
Power supply:	To be ordered separately: 2x 27-00008-01 Mean Well HLG-100H-24A		



Order Code DALI Version: HT25-3L-DAL-01 0-10V Version: HT25-3L-010-01

DESCRIPTION CERTIFICATIONS

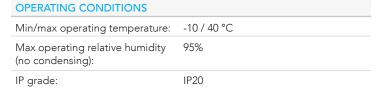
CoeLux HT25 is a recessed ceiling system that artificially reproduces natural light from the sky and the sun. It includes a LED light source, optical components and a CoeLux Classic panel, all housed in a metal structure. Skylight dimensions: 520 x 1070 mm (22.4 x 42.1 in). Appearance of the sun: visible, slightly frosted. Beam direction: zenith. Appearance of the sky: clear. Frame: included (mandatory for optimal yield). It may also be mounted on normally inflammable surfaces. Inspection hatch: not required. It is recommended to position the power supplies and drivers remotely.

Certifications:	CE, CB, UL
Certification code:	CoeLux HT25
Warranty:	2 years

OPTICAL FEATURES

Total Light Output:	5900 lm
Lumen maintenance (L90B10):	>50000h
LED CRI (Ra):	>92
CCT of transmitted beam:	4800K
CCT of the Sky:	>10000K

Photometric diagram (simulated .ies .ldt file, without frame):	Available
Beam angle:	Zenith
Divergence (H/V)(without frames, refer to photometric curves)	23°/23°
Sun appearance:	Visible slightly frosted
Sky appearance:	Clear
Melanopic Ratio (Sky):	1.58
Melanopic Ratio (Sun):	0.87



SHIPPING INFORMATION

-1 Wooden Box: 1270 x 725 x h545 mm/50 x 28.5 x h21.4 in 95 kg/ 198.4 lb



-75-00050-01: CBU-A2D

Casambi wireless control unit configured for CoeLux Classic DALI

-75-00054-01: CBU-A2D

Casambi wireless control unit configured for CoeLux Classic 0-10V

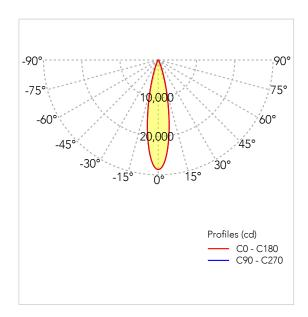
-75-00057-01: Casambi

Xpress - Casambi wireless Keypad user interface - White

-75-00058-01: Casambi

Xpress - Casambi wireless Keypad user interface - Black

PHOTOMETRIC CURVES



NOTES

1) Please note that there are two Order codes for this product. Select the Order code that best suits your needs: HT25-3L-DAL-01 (DALI) and HT25-3L-010-01 (0-10V).

2) The driver must be purchased separately, make sure you order it. The Order code is indicated in the section ELECTRICAL FEATURES (Power supply) of this datasheet. 3) In order to ensure an easier maintenance, it is suggested to position the power supply remotely.

CoeLux technical sheets and 3D files can be downloaded directly from our website www.coelux.com
The products here presented are covered by patents and patents applications.
Details available at www.coelux.com/en/patents/index CoeLux reserves the right to carry out variations to technical details.